

Euro Money Market Study 2022

2021-2022 trends observed through ECB Money Market Statistical Reporting data

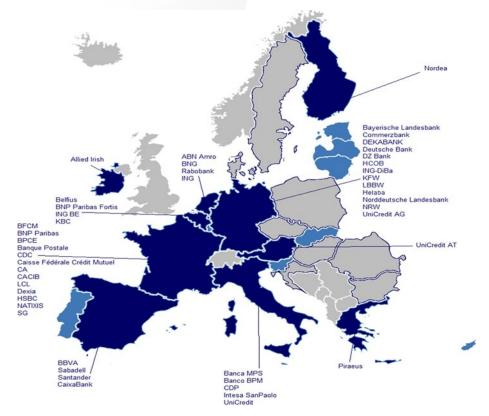


Maria Encio Directorate General Market Operations

Comprehensive <u>analysis</u> of euro money market over the two year period:

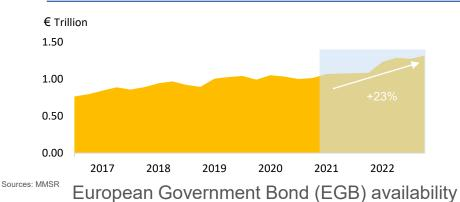
Transactions-based dataset provided by reporting agents contributing to

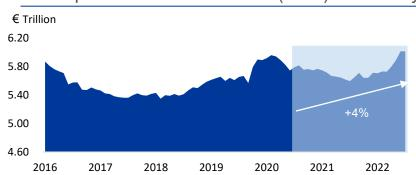
MMSR



Activity increased in a context of rate hikes, collateral scarcity, ample reserves

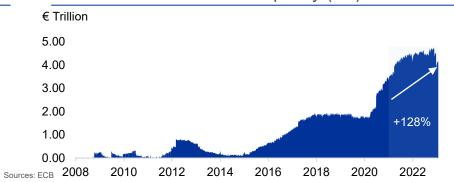






ECB Deposit Facility Rate



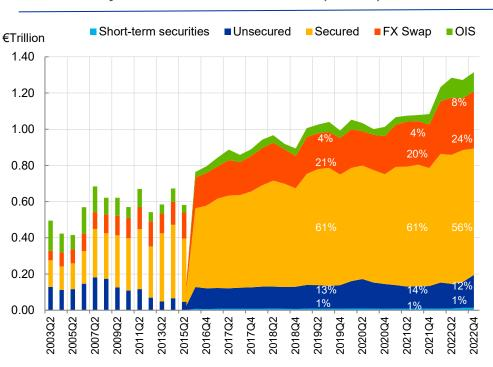


Sources: ECB own calculations

Notes: Calculated as the total issuance of euro area government bonds minus the Eurosystem footprint (monetary policy portfolios + government bonds pledged as TLTRO collateral – bonds lent through the securities lending program)

Activity dominated by money market secured trades and FX swaps

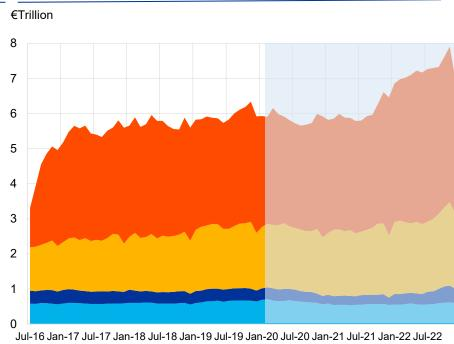
Daily transaction volumes (flows)



Sources: CSDB for the STS segment and MMSR for the other four segments.

Note: From 2016 on, series includes MMSR transactions. Previous to that, the series includes euro money market survey for 38 overlapping reporting agents.

Outstanding amount (stock)

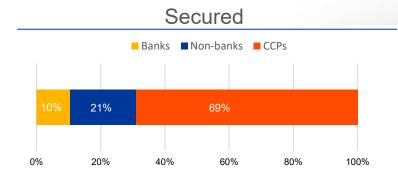


Sources: CSDB for the STS segment and MMSR for the other three segments.

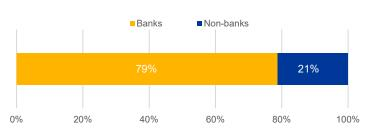
Note: OIS is not represented because these derivative only involve the exchange of interest payments

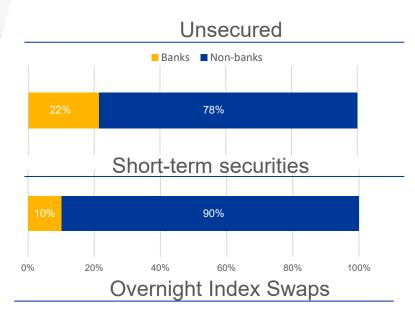
between the parties, without exchanging the notional amounts

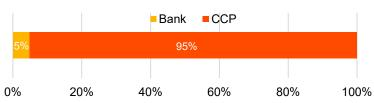
Significant share of non-banks and CCPs in several money market segments



Foreign Exchange Swaps



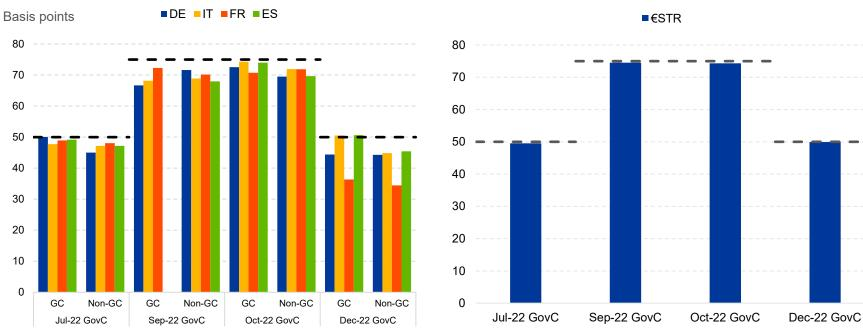




Effect of interest rate hikes

Uneven and partially lagged transmission to secured

Good and complete transmission to unsecured



Source: BrokerTec, MTS.

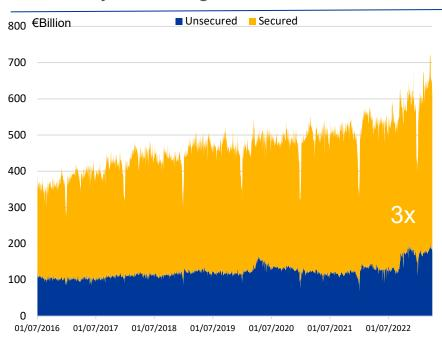
Note: Basis points difference of the volume-weighted average rates of the overnight (O/N), spot/next (S/N) and tomorrow/next (T/N) trades from the day of the Governing Council decision until the last day of the maintenance period (MP) and that settle either on the first or second day of the new MP, and the trades from the day of the Governing Council decision until the last day of the MP and that settle before the new MP. For Spain, there were no transactions with GC that met these date requirements for the September hike.

Sources: ECB and Bloomberg

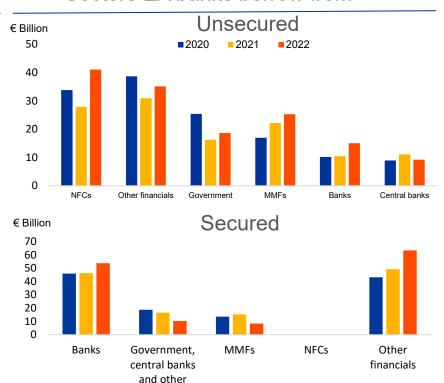
Note: The €STR shows the one-day change for unsecured overnight trades that settled on the last day of the MP and the first day of the MP.

Effect of ample reserves in the system

Daily borrowing transaction volume



Sectors EA banks borrow from



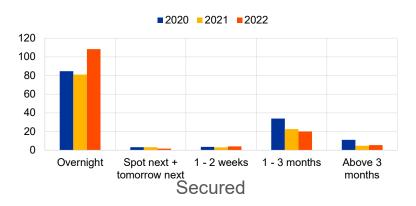
Sources: MMSR

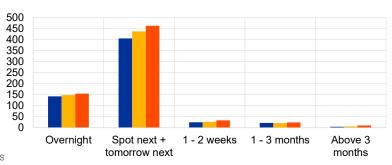
Short investments horizon exerted downward pressure on unsecured rates

€STR vs DFR and Euribor vs OIS spread

-1W 1M -3M -6M -ESTR/DFR spread • FRA-OIS March 23 • FRA-OIS June 23 • FRA-OIS Sep 23 85 65 45 25 -15 -35 Jan-20 Apr-20 Jul-20 Oct-20 Jan-21 Apr-21 Jul-21 Oct-21 Jan-22 Apr-22 Jul-22 Oct-22 Jan-23 Apr-23 Jul-23

Unsecured



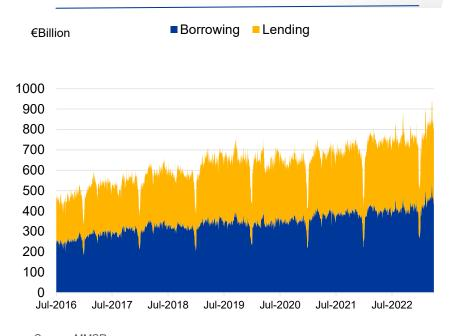


Source: MMSR. BrokerTec and MTS

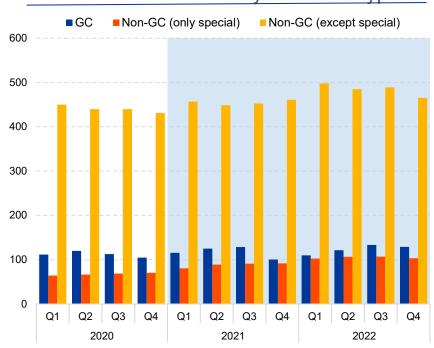
Sources: MMS

Effect of collateral scarcity

Transaction secured volume



Secured transactions by collateral type



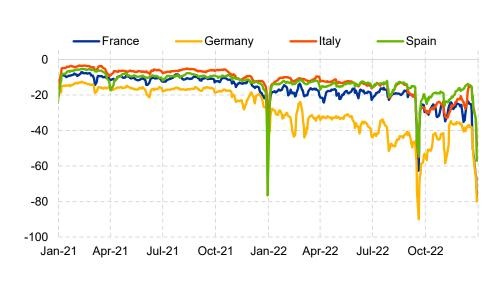
Source: MMSR.

Note: Non-general collateral repo refers to secured transactions collateralised using specific securities (international securities identification number (ISIN) codes) and trades with undefined collateral. Given that reporting special collateral is voluntary in the MMSR, the volumes may be under-represented.

Both graphs refer to daily transaction volumes

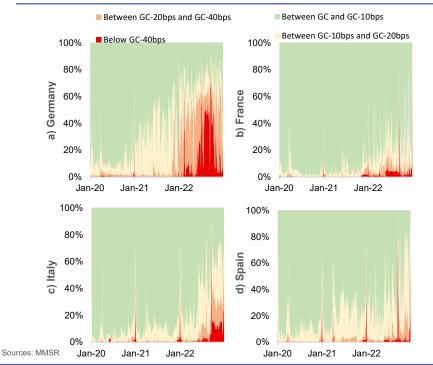
Specialness exerted downward pressure on reportates

Repo rates spread to DFR by collateral jurisdiction



Source: MMSR, BrokerTec and MTS

Share of repo volume trading below the GC repo rate (%)



Euro money market developments in 2021-2022 highlighted in the Study

Volumes

- Turnover dominated by secured transactions (56%) and FX swaps (24%)
- Aggregate daily activity across all segments grew by 23% from €1 trillion at the end of 2020 to €1.3 trillion at the end of 2022.

Maturities

- Secured and unsecured trading concentrated on the one-day tenors
- Investor focus on short tenors led to market rates trading below DFR as banks paid little for deposits with no regulatory value

Counterparties

- Central Counterparties (CCPs) are involved in 70% of secured trades and 90% of overnight index swap trades
- Money Market Funds accounted for 28% of unsecured trades in 2022 (19% in 2020 and 7% in 2018) and hold 73% of total banks issuance of short-term securities
- Investment Funds accounted for 31% of bilateral secured trades in 2022 (25% in 2020 and 15% in 2018)

Rates:

- OIS reacted swiftly to policy tightening signals by ECB Governing Council members and anticipated well policy rate hikes
- Full pass-through of ECB interest rate changes to unsecured rates; less even and partially lagged transmission in secured market; Eurosystem support, via higher amounts available via the Eurosystem Securities Lending facilities and changes to remuneration of non-monetary policy deposits, helped to alleviate somewhat high-quality collateral shortage concerns
- ECB deposit facility rate (DFR) works well as an anchor for money market rates but trades occur below the DFR reflecting the predominance of non-bank actors without access to ECB facilities